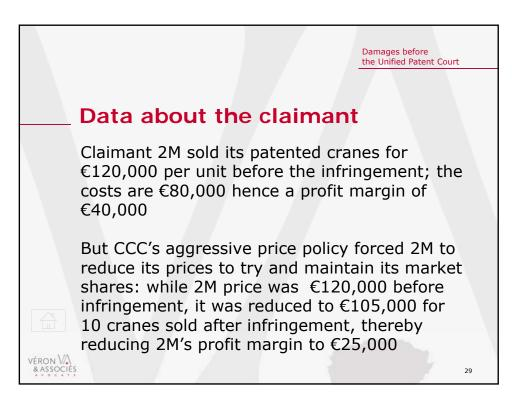
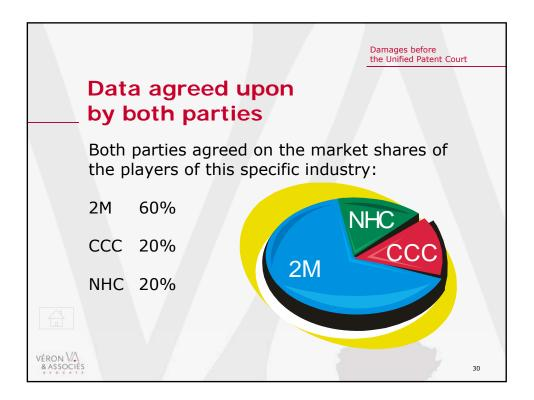
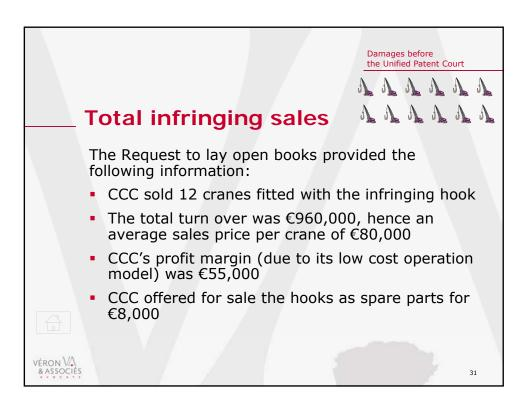
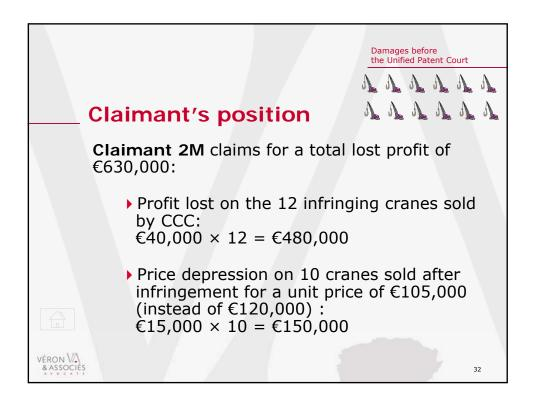


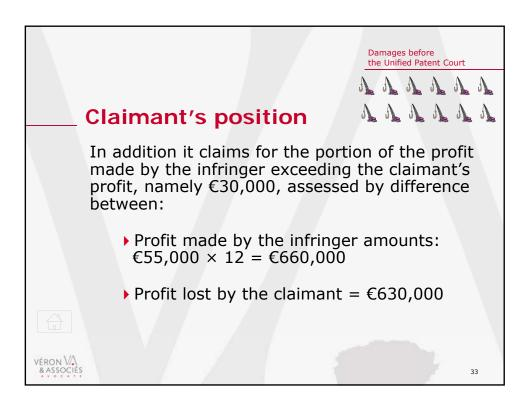
	Damages before
	the Unified Patent C
Data sheet	
Data sneet	
Defendant CCC	
Total infringing sales €	€ 960 000.00
Total infringing sales units	12 u
Average sales price per unit	€ 80 000.00
Profit margin	€ 55 000.00
Price per unit of hooks sold as spare parts	€ 8 000.00
Claimant 2M	
Average sales price per unit before infringement	€ 120 000.00
Costs before infringement	€ 80 000.00
Profit margin per unit before infringement	€ 40 000.00
Average sales price per unit of the 10 cranes sold after infringement	€ 105 000.00
Costs after infringement (unchanged)	€ 80 000.00
Profit margin per unit after infringement	€ 25 000.00
Market information	
Market shares of the players of the relevant market	
	60%
2M (claimant)	20%
2M (claimant) CCC (defendant)	20%
	20%

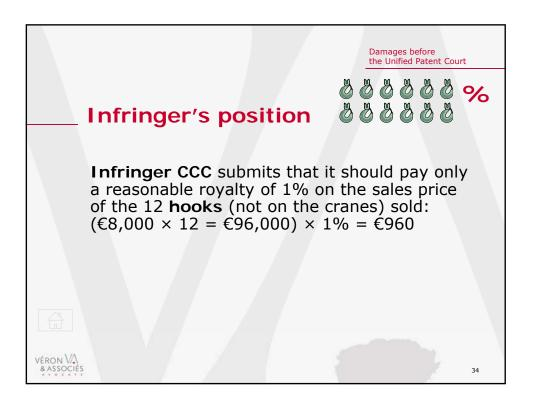


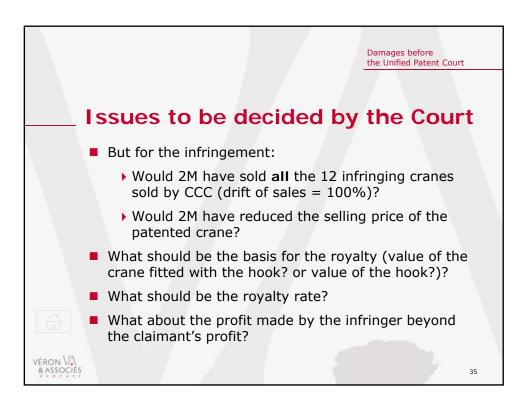


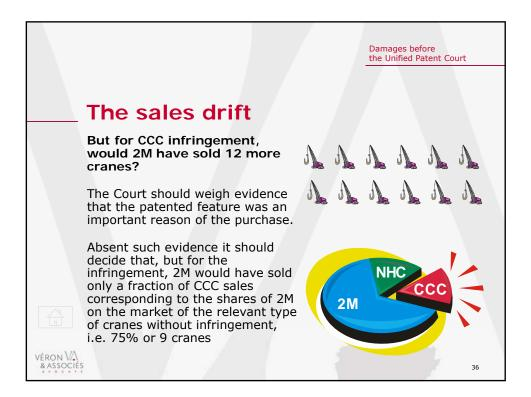





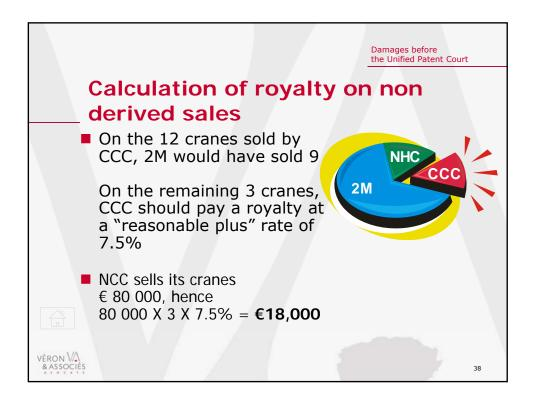


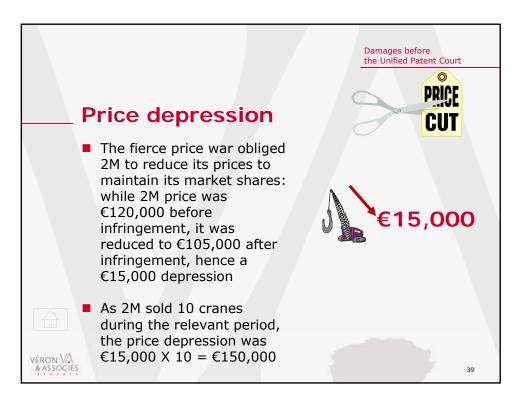












		Damages before the Unified Patent Court	
Profit made by the infringer beyond the claimant's profit			
Profit made by the infringer = €660,000			
Negative economic consequences suffered by the claimant:			
	 Lost profit 	€360,000	
	Royalty on non derived sales	€18,000	
	 Price erosion 	€150,000	
	Total	€528,000	
	Infringer's profit beyond the claimant's profit : €660,000 - €528,000 = €132,000		
VÉRON VÁ & ASSOCIÉS		40	

